


# MBRB40100CT

Technical Data Data Sheet N0045, Rev. C



# **MBRB40100CT SCHOTTKY RECTIFIER**



#### Features

- 150°C TJ operation
- Center tap configuration
- Low forward voltage drop
- High purity, high temperature epoxy encapsulation for enhanced mechanical strength and moisture resistance
- High frequency operation
- Guard ring for enhanced ruggedness and long term reliability
- This is a Pb Free Device
- All SMC parts are traceable to the wafer lot
- Additional testing can be offered upon request

#### **Applications**

- Switching power supply
- Converters
- Free-Wheeling diodes
- Reverse battery protection

**Circuit Diagram** 

Base common Cathode

### **Maximum Ratings:**

Characteristics	Symbol	Condition	Max.	Units
Peak Repetitive Reverse Voltage Working Peak Reverse Voltage DC Blocking Voltage	V <sub>RRM</sub> V <sub>RWM</sub> V <sub>R</sub>	-	100	V
Average Rectified Forward Current (Per Device)	lf (AV)	50% duty cycle @Tc=110°C, rectangular wave form	20(Per Leg) 40(Per Device)	А
Peak One Cycle Non-Repetitive Surge Current(Per Leg)	I <sub>FSM</sub>	8.3ms, Half Sine pulse	250	А

### **Electrical Characteristics:**

Characteristics	Symbol	Condition	Тур.	Max.	Units
Forward Voltage Drop	V <sub>F1</sub>	@ 20A, Pulse, T <sub>J</sub> = 25 °C	0.80	0.88	V
(Per Leg) *	V <sub>F2</sub>	@ 20A, Pulse, T <sub>J</sub> = 25 °C	0.70	0.74	V
Reverse Current (Per Leg) *	I <sub>R1</sub>	$@V_R = rated V_{R_j} T_J = 25 \ ^{\circ}C$	0.01	1.0	mA
	I <sub>R2</sub>	$@V_R$ = rated $V_{R,}T_J$ = 125 °C	7	20	mA
Junction Capacitance(Per Leg)	Ст	$@V_R = 5V, T_C = 25 \ ^\circ C, f_{SIG} = 1MHz$	400	800	pF
Series Inductance(Per Leg)	Ls	Measured lead to lead 5 mm from package body	8.0	-	nH
Voltage Rate of Change	dv/dt	-	-	10,000	V/μs

\* Pulse width < 300 µs, duty cycle < 2%

- China Germany Korea Singapore United States •
- http://www.smc-diodes.com sales@ smc-diodes.com •



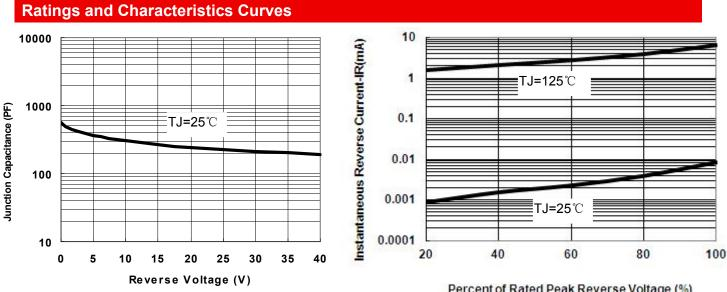
Data Sheet N0045, Rev. C

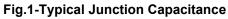
# **MBRB40100CT**

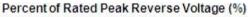
RoHS

# **Thermal-Mechanical Specifications:**

Characteristics	Symbol	Condition	Specification	Units
Junction Temperature	TJ	-	-55 to +150	°C
Storage Temperature	T <sub>stg</sub>	-	-55 to +150	°C
Typical Thermal Resistance Junction to Case(Per Leg)	R <sub>θ</sub> JC	DC operation	2.0	°C/W
Approximate Weight	wt	-	1.85	g
Case Style	D <sup>2</sup> PAK			







### Fig.2-Typical Reverse Characteristics

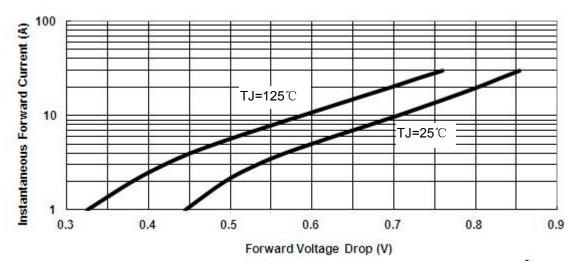


Fig.3-Typical Instantaneous Forward Voltage Characteristics

- China Germany Korea Singapore United States •
- http://www.smc-diodes.com sales@ smc-diodes.com •

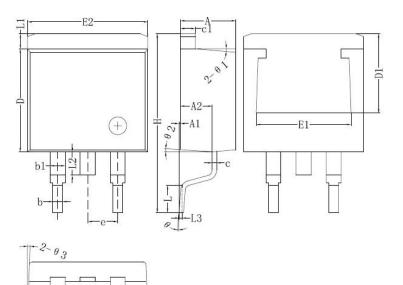


# **MBRB40100CT**

#### **Technical Data** Data Sheet N0045, Rev. C



### Mechanical Dimensions D<sup>2</sup>PAK



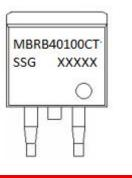
Symbol	Dimensions in millimeter			
2	Min.	Typical	Max.	
Α	4.47	4.70	4.85	
A1	0	0.10	0.25	
A2	2.59	2.69	2.89	
b	0.71	0.81	0.96	
b1	1.17	1.27	1.37	
С	0.31	0.38	0.61	
c1	1.17	1.27	1.37	
D	8.50	8.70	8.90	
D1	6.40			
E	10.01	10.16	10.31	
E1	7.6			
E2	9.98	10.08	10.31	
е		2.54		
Н	14.6	15.1	15.6	
L	2.00	2.30	2.74	
L1	1.12	1.27	1.42	
L2	1.30		2.20	
L3		0.25BSC		
е	0	-	8°	
e1		5°		
e2		<b>4</b> °		
e3		4°		

## **Ordering Information**

Device Package		Shipping	
MBRB40100CT	D <sup>2</sup> PAK	800pcs / reel	

For information on tape and reel specifications, including part orientation and tape sizes, please refer to our tape and reel packaging specification.

# **Marking Diagram**



#### Where XXXXX is YYWWL

В 40

100

СТ

SSG

YY WW

L

= Device Type = Package type = Forward Current (40A) = Reverse Voltage(100V)

= Configuration

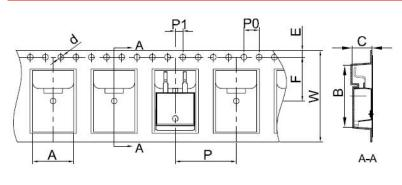
= SSG = Year

= Week

= Lot Number

Cautions: Molding resin Epoxy resin UL:94V-0

### **Carrier Tape Specification D<sup>2</sup>PAK**



SYMBOL	Millimeters		
STIVIDUL	Min.	Max.	
А	10.70	10.90	
В	16.03	16.23	
С	5.11	5.31	
d	1.45	1.65	
E	1.65	1.85	
F	11.40	11.60	
P0	3.90	4.10	
Р	15.90	16.10	
P1	1.90	2.10	
W	23.90	24.30	

• China - Germany - Korea - Singapore - United States •

• http://www.smc-diodes.com - sales@ smc-diodes.com •

MBR = Device Type



#### Technical Data Data Sheet N0045, Rev. C

# **MBRB40100CT**



#### DISCLAIMER:

1- The information given herein, including the specifications and dimensions, is subject to change without prior notice to improve product characteristics. Before ordering, purchasers are advised to contact the SMC - Sangdest Microelectronics (Nanjing) Co., Ltd sales department for the latest version of the datasheet(s).

2- In cases where extremely high reliability is required (such as use in nuclear power control, aerospace and aviation, traffic equipment, medical equipment, and safety equipment), safety should be ensured by using semiconductor devices that feature assured safety or by means of users' fail-safe precautions or other arrangement.

3- In no event shall SMC - Sangdest Microelectronics (Nanjing) Co., Ltd be liable for any damages that may result from an accident or any other cause during operation of the user's units according to the datasheet(s). SMC - Sangdest Microelectronics (Nanjing) Co., Ltd assumes no responsibility for any intellectual property claims or any other problems that may result from applications of information, products or circuits described in the datasheets.

4- In no event shall SMC - Sangdest Microelectronics (Nanjing) Co., Ltd be liable for any failure in a semiconductor device or any secondary damage resulting from use at a value exceeding the absolute maximum rating.

5- No license is granted by the datasheet(s) under any patents or other rights of any third party or SMC - Sangdest Microelectronics (Nanjing) Co., Ltd.

6- The datasheet(s) may not be reproduced or duplicated, in any form, in whole or part, without the expressed written permission of SMC - Sangdest Microelectronics (Nanjing) Co., Ltd.

7- The products (technologies) described in the datasheet(s) are not to be provided to any party whose purpose in their application will hinder maintenance of international peace and safety nor are they to be applied to that purpose by their direct purchasers or any third party. When exporting these products (technologies), the necessary procedures are to be taken in accordance with related laws and regulations..

http://www.smc-diodes.com - sales@ smc-diodes.com •